

**Edmonton** 

## **Edmonton's Social Landscape**

Rob Smyth, Deputy City Manager, Citizen Services Jackie Foord, Branch Manager, Social Development

November 4, 2021

PAGE 96: Orientation Guide

## **Strategic Wayfinding**











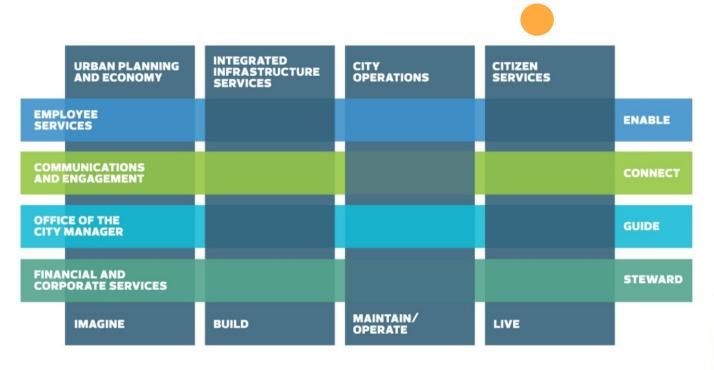








## **Corporate Wayfinding**









## **Edmonton's Social Landscape**

- Demographic characteristics
- Social context







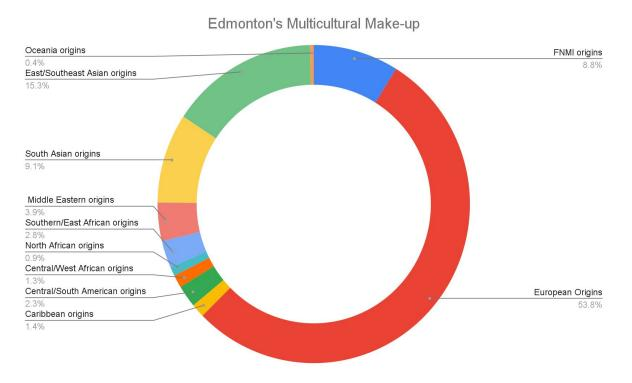
URBAN PLACES







# Edmonton is ethnically diverse - visible minorities represent 46% of the population

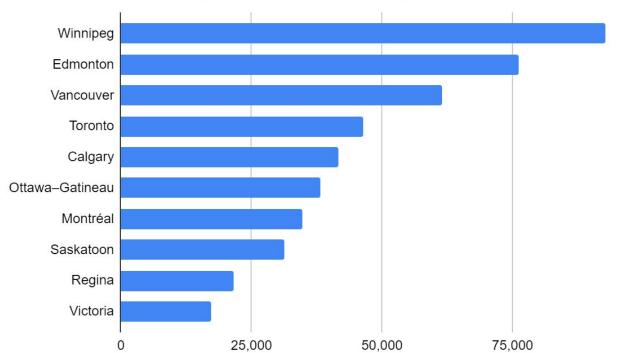




Source: Federal Census 2016

## **Second largest Indigenous population in Canada**

First Nations, Metis, Inuit Populations by City

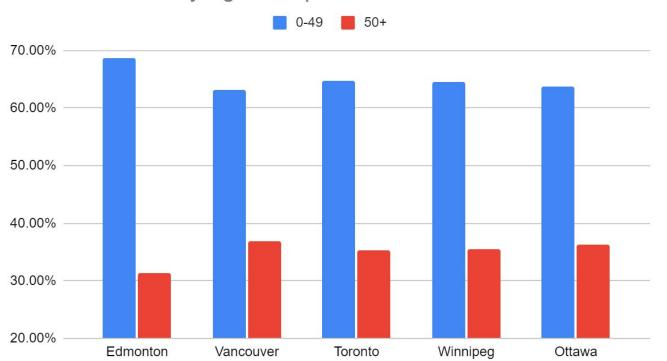




Sources: Statistics Canada, 2016 census

# Edmonton is young - 69% of the population is less than 50 years old

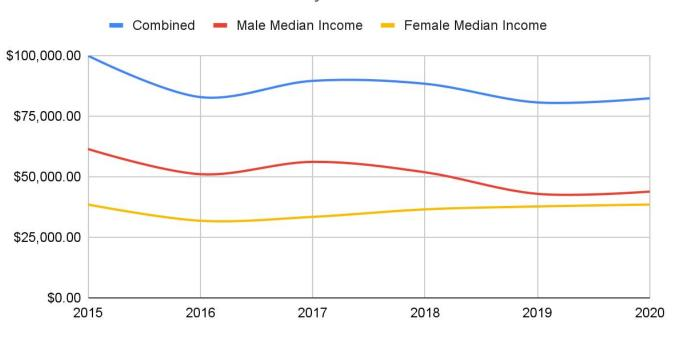
Canadian Cities by Age Groups





## Household median income is falling

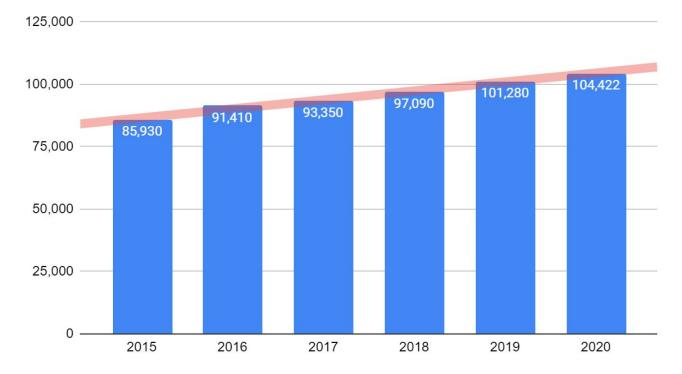
### Median Income of Edmonton by Gender



**Edmonton** 

# The number of low-income households increases by 4% each year

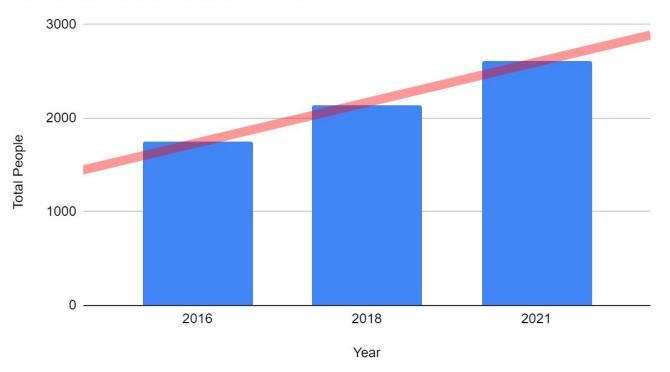
Edmonton Households in Low Income





# **Homelessness is increasing**

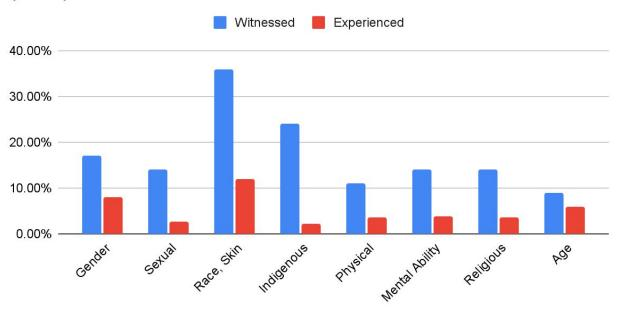
#### Edmonton's Homeless Count





# Half of all Edmontonians have witnessed or experienced discrimination due to perceived differences in 2020

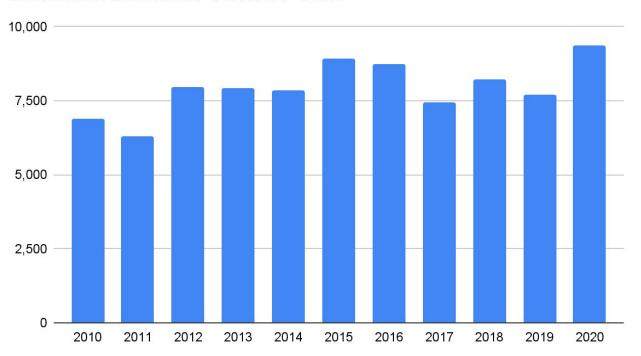
Edmontonian's Experience and Perceptions of Discrimination (2020)





## **Domestic violence calls are increasing**

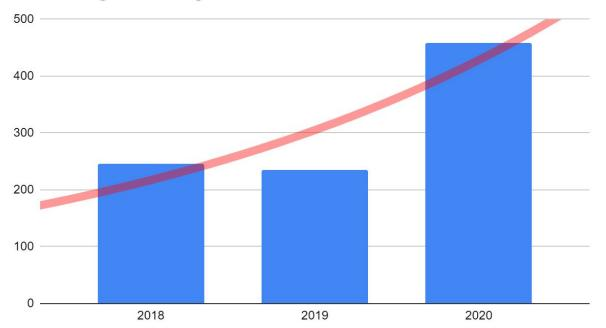
#### **Edmonton Domestic Violence Calls**





## **Drug Poisoning Crisis**

## Fatal Drug Poisoning Incidents in Edmonton

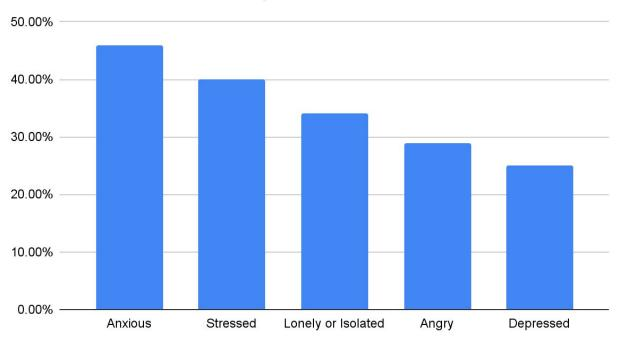


Year	Deaths
2018	246
2019	235
2020	458



### **Mental Health**

#### Edmonton's Emotional Responses to COVID-19

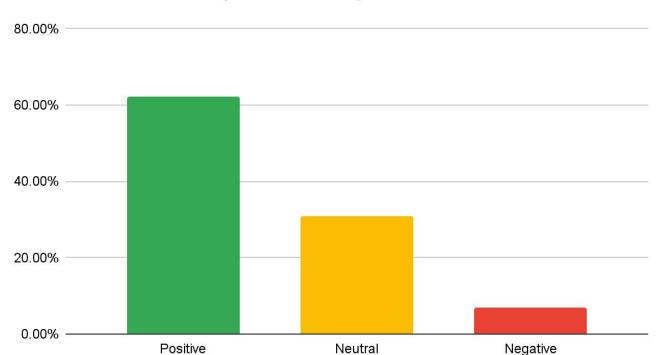


→ COVID-19 pandemic created **considerable mental health pressures.** 

Edmonton

## **Edmontonians' Perception of Safety**

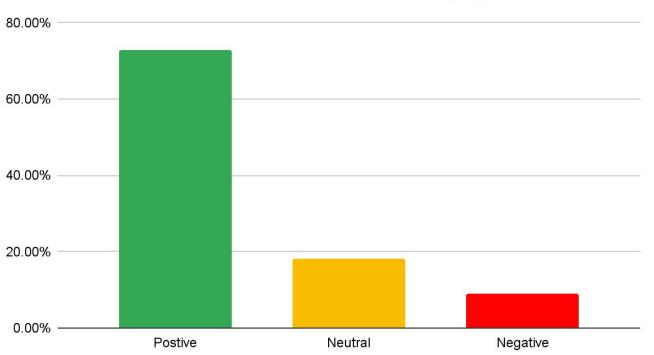
Edmontonian's Perception of Safety 2020





## **Edmonton has a strong sense of community**

Edmontonian's Sense of Connection & Belonging 2020





# **QUESTIONS? Edmonton**