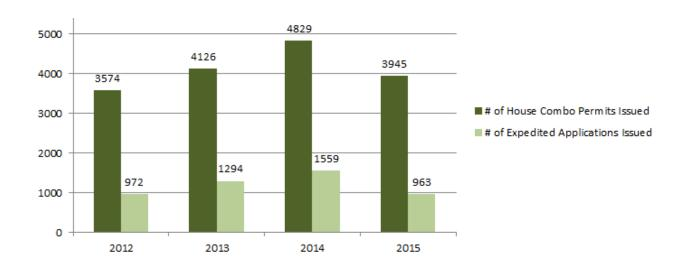
### Attachment 2

# Number of Expedited Applications and Percentage of Performance Targets Meeting Two Day Service Levels (2012 - 2015)

# **House Combo Permits VS Expedited Applications**



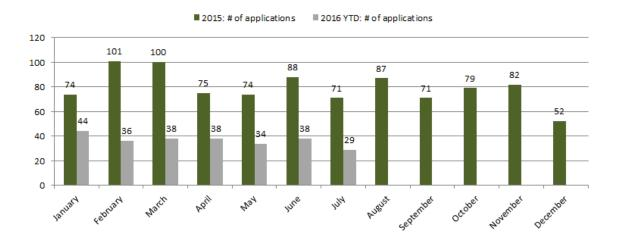
Percentage of Single Detached Housing permits issued per year through the Development Permit Expedited program

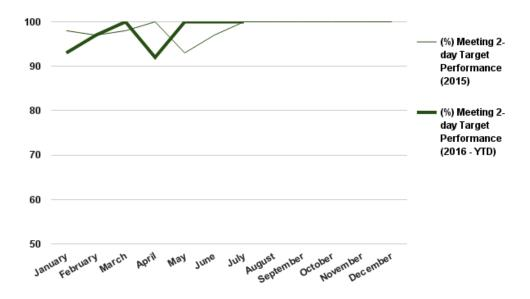
2012	2013	2014	2015
27.2%	31.4%	32.3%	24.4%

Page 1 of 2 Report: CR\_3850

# **Attachment 2**

### 2015 - 2016 Year to Date Performance Targets (Expedited Applications)





Average number of applications meeting the 2- day target performance levels = 98%

Page 2 of 2 Report: CR\_3850